






TLUS 1



Dane techniczne

Wysoko?? monta?owa		h 99 H 125 mm
? p?yty		64 x 92 mm
? otworu na ?rub?		8 mm
Odlego?? pomi?dzy otworami na ?ruby (SE)		45 x 71,78 mm
Weight		1.23 kg

